Southwest Research-Extension Center

FIEID DAY

1998

REPORT OF PROGRESS 814

KANSAS STATE UNIVERSITY
AGRICULTURAL EXPERIMENT STATION
AND COOPERATIVE EXTENSION SERVICE

KSTAT

Southwest Research-Extension Center

CORN BORER RESISTANCE AND GRAIN YIELD OF BT AND NON-BT CORN HYBRIDS AT ST. JOHN, KS, 1997¹

bν

Larry Buschman, Phil Sloderbeck, Yu-jie Guo, and Victor Martin

SUMMARY

Fifteen corn hybrids (six Bt- and nine non-Bt-corn) were evaluated for corn borer resistance and grain yield performance. All of the Bt hybrids were very effective at controlling first-generation corn borer damage. Second-generation corn borer damage to posttassel corn was dependent on the Bt event. Hybrids with the Bt11 and MON810 events gave superior levels of control and appeared to have very good yield potential.

PROCEDURES

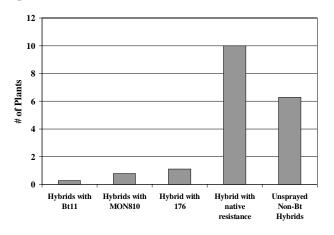
Corn hybrid plots were machine planted on 7 May at 26,000 seeds/acre at the Sandyland Experiment Field near St. John, KS. Spot replanting was done as necessary to fill in gaps in the plots, and because of an error, some plots might have contained a few offtype plants (average of 3-5). Most of these were excluded during the corn borer evaluations by avoiding unusually small plants, but they were included in the yield calculations. The plots were hand thinned to a target stand of about 45 plants per row. The plots were four rows wide (10 ft) by 30 ft long with two rows (5 ft) of Bt corn planted between the plots as border rows and 10 ft alleyways at the end of each plot. The border rows and alleyways were included to reduce larval migration between plots. The experimental design was a split-plot with four replications; however, one replication was abandoned for late-season observations because of lack of efficacy of the insecticide treatment. The main plots were insecticide-protected versus unprotected, and the subplots were the 15 corn hybrids. The protected blocks were sprayed on 4 August with Capture™ at 0.08 lb AI/acre. Most of the hybrids had relative

maturity ratings between 110 and 118 days. An attempt was made to pair each Bt hybrid with either a non-Bt sister line or another related non-Bt hybrid. The Pioneer hybrid did not have a sister hybrid, so in the discussion, it will be compared with Pioneer 3162, a leading hybrid in western Kansas. Other hybrids included were: Mycogen 7250, with reported native resistance to first generation European corn borer (ECB), and Pioneer 3751, a short-season standard check (97 days).

All corn borer infestations were natural. Firstgeneration shot-hole damage was light, so plants in the two center rows showing noticeable damage were counted. Data for second generation corn borers were taken from five consecutive plants in one of the two center rows of each plot. The plants were dissected to measure corn borer tunneling and record the number and species of corn borer. Kernel damage (mostly corn earworm) was recorded as the estimated percentage of kernels damaged on each ear. In addition, lodged plants in the middle two rows were counted and separated into those girdled by southwestern corn borer (SWCB) and those lodged from other corn borer tunneling (mainly ECB damage). Yield was determined by hand harvesting the two middle rows of each plot in late October. Ears from standing plants and those from fallen plants were harvested separately. Grain yield for standing plants and total grain yield per acre at 15.5% moisture were calculated. To simplify the discussion, results of hybrids using the same Bt-event were averaged and compared with the average of the six comparison non-Bt hybrids (N7590, N7931, 4494, 2530, 7997, and 3162). For second-generation damage and yield information, the averages of the six non-Bt hybrids unsprayed and sprayed with Capture were compared, as well as the averages for the hybrids with the various Bt events.

¹This research was supported by Kansas Corn Commission check-off funds through the Kansas Department of Agriculture.

Fig. 1. First-generation corn borer damage to whorlstage corn expressed as the number of plants with damage out of about 90 in the two center rows of each plot, St. John, KS, 1997.



RESULTS AND DISCUSSION

Although first-generation corn borer damage was very light, all of the Bt hybrids were found to be very effective at controlling it (Table 1, Fig. 1). Hybrids with Bt11, MON810, and 176 averaged 95, 87, and 83% reductions in the number of plants infested per plot, respectively, when compared with the average of the six non-Bt hybrids. The native resistance in Mycogen 7250 provided no reduction in the number of plants showing damage when compared to the non-Bt hybrids. Second generation ECB and SWCB pressures averaged 1.0 and 0.7 larvae per plant, respectively, in the unsprayed non-Bt plots (Tables 1 & 2). Bt11, MON810, 176 and the insecticide

Fig. 3. Second-generation southwestern corn borer larvae per plant, St. John, KS, 1997.

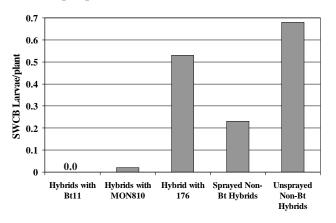
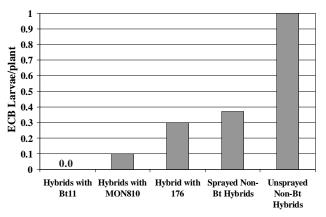


Fig. 2. Second-generation European corn borer larvae per plant, St. John, KS, 1997.



treatment respectively reduced second-generation ECB larvae by 100, 93, 69, and 62% (Fig. 2); second-generation SWCB larvae by 100, 97, 22, and 66% (Fig. 3); girdled plants by 96, 90, 78, and 58% (Fig. 4); corn borer tunneling by 100, 93, 51, and 68% (Fig.5); and reduced yield losses from lodged plants by 96, 82, 33, and 58% (Fig 6). Events Bt11 and MON810 appeared to be significantly better at reducing second-generation SWCB larvae than did event 176. The five "YieldGuard" hybrids, with Bt 11 or MON810, gave 96% and 98% controls of ECB and SWCB, respectively, compared to 62% and 66% controls, respectively, for the best available insecticide treatment and 69% and 22% controls, respectively, for the Bt 176 hybrid.

Fig. 4. Second-generation southwestern corn borer girdling damage expressed as the number of plants girdled out of about 90 in the two center rows of each plot, St. John, KS, 1997.

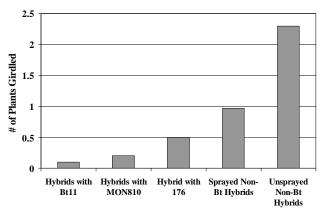


Fig. 5. Second-generation corn borer tunneling damage expressed as centimeters of tunneling per plant, St. John, KS, 1997.

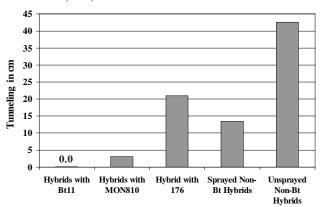
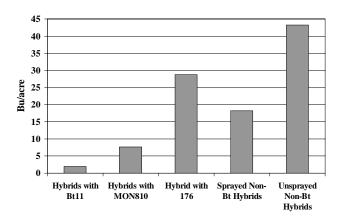


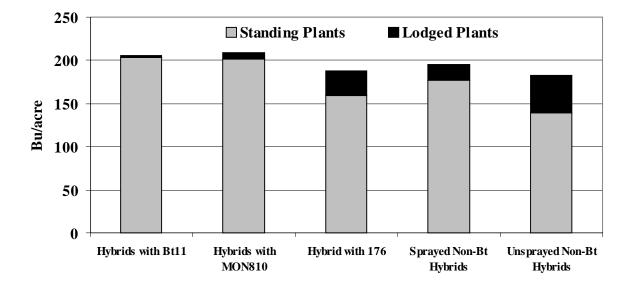
Fig. 6. Grain yield lost in plants lodged by corn borer girdling or tunneling damage, St. John, KS, 1997.



The five YieldGard hybrids in this trial showed very good yield potential with an average standing yield of 202.3 bu/acre in the unsprayed plots (Fig 7). This was an average of 26.4 bu/acre more than the yields of four comparison lines in the sprayed plots.

The best unsprayed Bt hybrid (Novartis N7590BT) had a standing yield of 209.1 bu/acre which was 17.3 bu/acre better than the yield of the best sprayed non-Bt hybrid (Pioneer 3162).

Fig. 7. Grain yield for standing plants or plants lodged by corn borer girdling or tunneling damage, St. John, KS, 1997.



•	٠	Ľ	۵	
٦			1	
Г	`	4	,	

				Second Gen. Corn Borer Grain Y						ield	
	_		First Gen	ECB	SWCB	SWCB	Cm of	Standing	Fallen		
Hybrid	Bt Status		of plants with		larvae per plant	girdled plants/plot	tunneling per plant	plts. bu/a	plts. bu/a	Total bu/a	
пуши	Status	Company	damage	per plant	per prant	prants/prot	per prant	Du/a	Du/a		
N7590BT	Bt11	Novartis Seeds	0.3 e	0.0 e	0.00 d	0.1 e	0.0 e	209.1 a	3.8 c	212.8 ab	
N7590	_	Novartis Seeds	5.0 d	0.7 bcde	0.93 a	2.7 abc	37.5 b	128.6 c	49.9 a	178.4 def	
N7639BT	Bt11	Novartis Seeds	0.3 e	0.0 e	0.00 d	0.1 e	0.1 e	198.3 a	0.0 c	198.3 abcde	
N7931	_	Novartis Seeds	5.9 cd	1.1 abc	0.93 a	2.5 abcd	47.1 ab	149.6 bc	44.6 a	194.1 abcde	
Max454	176	Novartis Seeds	1.1 e	0.3 cde	0.53 bc	0.5 e	21.0 cd	159.0 b	28.8 ab	187.7 cdef	
4494	_	Novartis Seeds	5.6 cd	1.4 ab	0.53 bc	2.3 abcd	41.5 ab	139.5 bc	34.7 a	174.2 ef	
7250^{1}	_	Mycogen	10.0 a	1.0 abcd	0.73 ab	1.9 cd	42.1 ab	129.2 c	42.1 a	171.3 f	
2530	_	Golden Harvest	8.7 ab	0.4 cde	0.47 bc	1.6 d	35.5 bc	144.7 bc	47.3 a	192.0 bcdef	
2530BT	MON810	Golden Harvest	0.5 e	0.0 e	0.00 d	0.2 e	0.0 e	204.0 a	3.9 c	207.8 abc	
8021BT	MON810	Cargill	1.3 e	0.0 e	0.00 d	0.4 e	1.5 e	194.4 a	8.2 c	202.6 abcd	
7997	_	Cargill	4.6 d	0.5 cde	0.67 abc	3.0 ab	43.0 ab	132.7 с	48.9 a	181.6 def	
33A14	MON810	Pioneer	0.7 e	0.2 de	0.07 d	0.1 e	7.7 de	205.8 a	11.1 bc	216.9 a	
3162	_	Pioneer	8.1 abc	1.7 a	0.53 bc	1.6 d	50.7 ab	139.9 bc	33.6 a	173.4 f	
3299	_	Pioneer	6.3 bcd	1.5 ab	0.33 cd	2.1 bcd	46.3 ab	140.6 bc	34.9 a	175.4 ef	
3751	_	Pioneer	7.0 bcd	1.3 ab	0.67 abc	3.3 a	58.0 a	105.3 d	38.1 a	143.4 g	
	LSD value p=0.05		2.41	0.72	0.33	0.93	15.40	21.53	19.54	21.42	
	F-test Prob.		< 0.0001	< 0.0001	< 0.0001	< 0.0001	< 0.0001	< 0.0001	< 0.0001	< 0.0001	

¹Hybrid reported to have native resistance to first generation European corn borer. Means separated using DMRT, P=0.05.

Hybrid					Second	d Gen. Corn I	Grain Yield			
	Bt Status	# c Company	First Gen. of plants wi damage		SWCB larvae per plant	SWCB girdled plants/plot	Cm of tunneling per plant	Standing plts. bu/a	Fallen plts. bu/a	Total bu/a
N7590BT	Bt11	Novartis Seeds		0.0	0.0	0.0	0.0	214.6 ab	3.3	217.8 ab
N7590	_	Novartis Seeds	_	0.7	0.3	2.0	24.6	166.5 bcd	27.3	193.8 bcd
N7639BT	Bt11	Novartis Seeds	_	0.1	0.0	0.0	0.1	198.3 abc	1.4	199.7 abcd
N7931	_	Novartis Seeds	_	0.7	0.2	0.7	14.2	183.2 abcd	13.6	196.8 bcd
Max454	176	Novartis Seeds	_	0.4	0.3	0.6	16.0	166.6 bcd	23.2	189.9 cd
4494	_	Novartis Seeds	_	0.3	0.1	0.3	5.1	182.6 abcd	5.9	188.5 cd
7250^{1}		Mycogen	_	1.3	0.4	2.3	30.4	158.0 cd	21.4	179.4 de
2530		Golden Harvest	_	0.3	0.2	1.2	9.8	173.7 abcd	17.4	191.0 bcd
2530BT	MON810	Golden Harvest	_	0.0	0.0	0.1	0.0	208.5 abc	5.2	213.6 abc
8021BT	MON810	Cargill	_	0.0	0.0	0.0	0.0	211.0 abc	2.1	213.1 abc
7997		Cargill	_	0.1	0.5	1.3	22.9	164.5 bcd	32.8	197.3 bcd
33A14	MON810	Pioneer	_	0.0	0.1	0.0	2.7	224.1 a	1.6	225.7 a
3162	_	Pioneer	_	0.1	0.1	0.3	4.1	191.8 abcd	12.0	203.8 abcd
3299		Pioneer		0.1	0.1	0.4	1.9	187.6 abcd	6.0	193.7 bcd
3751	_	Pioneer	_	0.4	0.3	1.7	19.4	141.5 d	19.9	161.4 e
LSD value p=0).05			0.88	0.44	2.11	28.59	45.58	25.87	23.8
F-test Prob.				0.1881	0.3833	0.3584	0.3918	0.0347	0.2542	0.0013

¹Hybrid reported to have native resistance to first generation European corn borer.

Means separated using DMRT, P=0.05.

Kansas State University Agricultural Experiment Station and Cooperative Extension Service, Manhattan 66506

SRP 814

August 1998

Kansas State University is committed to a policy of non-discrimination on the basis of race, sex, national origin, disability, religion, age, sexual orientation, or other non-merit reasons, in admissions,

Kansas State University is committed to a policy of non-discrimination on the basis of race, sex, national origin, disability, religion, age, sexual orientation, or other non-merit reasons, in admissions, educational programs or activities, and employment, all as required by applicable laws and regulations. Responsibility for coordination of compliance efforts and receipt of inquiries, including those concerning Title IX of the Education Amendments of 1972 and Section 504 of the Rehabilitation Act of 1973, and the Americans with Disabilities Act, has been delegated to Jane D. Rowlett, Ph.D., Director, Unclassified Affairs and University Compliance, 214 Anderson Hall, Kansas State University, Manhattan, KS 66506-0124 (913/532-4392).